Series 86-MVY-18



Technical details

| Connection Temperature range | G1/8 0°C +50°C | | | | | |
|---------------------------------|---|--|--|--|--|--|
| Medium | Filtered, oil-free and dried compressed air according to ISO 8573-1:2010, Class 7:2:4, instrument air, free of aggressive additives. Alternatively the pressure dew point must be at least 10°C below lowest occurring ambient temperature. | | | | | |
| Materials | Body: Al (anodized), plastic, seals: NBR, inner parts: Al, steel and plastic | | | | | |
| Protection | IP 50 according to EN 60529 | | | | | |

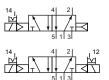
Electrically operated spool valve. The manual override is detent/ non-detent and is operated by screwdriver.



86-MVY-18-530-xxx 5/3-way, center position closed

86-MVY-18-533-xxx 5/3-way, center position exhausted

5/2-way valves



86-MVY-18-510-xxx 5/2-way, single solenoid, air spring return 86-MVY-18-520-xxx 5/2-way, double solenoid

Please complete: xxx = electrical option

Electrical options

| Nominal voltage | Power consumption | Specifics | Plug connection*1 | -xxx Manual override on same side of ports 2 and 4 |
|-----------------|-------------------|---------------------|--------------------------|--|
| 24 V DC | 1.3 W | with integrated LED | Form L | -442 |
| | | | *1 Plug socket not inclu | ıded |

5/3-way valves

12

Technical data

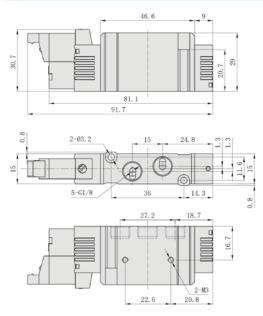
| Model-no.: | 86-MVY-18-510 | 86-MVY-18-520 | 86-MVY-18-530 | 86-MVY-18-533 | |
|-----------------------------|---------------|---------------|---------------|---------------|--|
| Operating pressure (bar) | 1.57 | 17 | 1.57 | 1.57 | |
| Nominal size (mm) | 3.2 | 3.2 | 3 | 3 | |
| Flow rate (NI/min) | 490 | 490 | 420 | 420 | |
| Response time (ms) at 6 bar | 20 | 20 | 20 | 20 | |
| Weight (kg) | 0.062 | 0.076 | 0.082 | 0.082 | |

Series 86-MVY-18

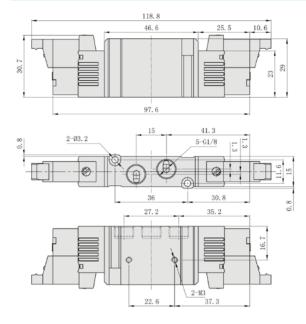
airec

Dimensions

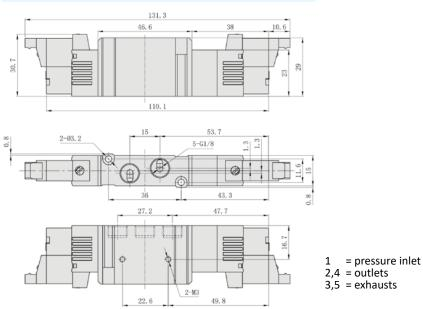
86-MVY-18-510



86-MVY-18-520

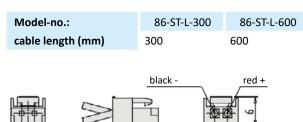


86-MVY-18-53x



Accessories

Plug sockets with cable



5





Series 86-PRS

General information

The 86-PRS manifolds are suitable for the 86-MV-5 valve series. Blind plates 86-PRS-xxx-V are available for blank stations. All mounting screws and o-rings are included.

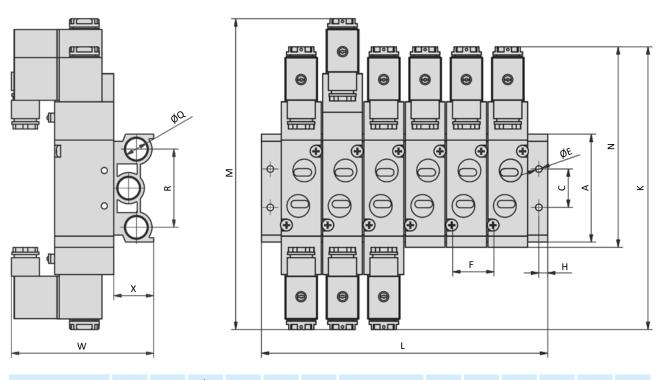




Order code

| <u>86-PRS-***-**</u> | | | | | | | | | |
|----------------------|-----------------------------------|------|-----|----------|------------------------------------|--|--|--|--|
| Series | | ◀──┘ | └─► | Number o | of stations | | | | |
| | | | | 0220 | | | | | |
| Size | | ◀ | | Size | Standard | | | | |
| MVY | for series 86-MVY-18 | | | MVY | 04, 06, 08, 10, 12 | | | | |
| 100 | for series 86-MV-5-18 | | | 100 | 02, 04, 06, 08, 10, 12, 14, 16 | | | | |
| 200 | for series 86-MV-5-28, 86-MV-5-14 | | | 200 | 02, 04, 05, 06, 08, 10, 12, 14, 16 | | | | |
| 300 | for series 86-MV-5-24, 86-MV-5-38 | | | 300 | 02, 04, 06 | | | | |
| 400 | for series 86-MV-5-12 | | | 400 | 02, 04 | | | | |

Dimensions



| Model-no.: | А | С | ØЕ | F | н | К | L | М | N | Q | R | W | Х |
|---------------|-------------------------|----|-----|----|---|-----|----------------|-----|-----|------|----|-----|------|
| 86-PRS-MVY-xx | 60 | 20 | 4.2 | 16 | 5 | 119 | (xx-1)*16 + 34 | 132 | 92 | G1/4 | 41 | 57 | 26.5 |
| 86-PRS-100-xx | 58 | 20 | 4.2 | 19 | 5 | 140 | (xx-1)*19 + 38 | 155 | 98 | G1/4 | 40 | 77 | 22 |
| 86-PRS-200-xx | 59 | 21 | 4.3 | 23 | 6 | 170 | (xx-1)*23 + 46 | 189 | 116 | G1/4 | 43 | 90 | 22 |
| 86-PRS-300-xx | 75 | 26 | 4.5 | 28 | 6 | 189 | (xx-1)*28 + 54 | 208 | 134 | G3/8 | 53 | 98 | 27 |
| 86-PRS-400-xx | 98 | 32 | 5.5 | 35 | 7 | 222 | (xx-1)*35 + 63 | 243 | 168 | G1/2 | 68 | 112 | 36 |
| | xx - number of stations | | | | | | | | | | | | |

xx = number of stations