Series 86-MV-5-12

# airec basic line

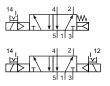
#### **Technical details**

Connection Temperature range	G1/2 -10°C +70°C
Medium	Filtered, oil-free and dried compressed air according to ISO 8573-1:2010, Class 7:2:4, instrument air, free of aggressive additives. Alternatively the pressure dew point must be at least 10°C below lowest occurring ambient temperature.
Materials	Body: Al (anodized), plastic, seals: NBR, inner parts: Al, steel and plastic
Protection	IP 65 according to EN 60529



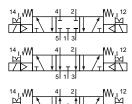
Electrically operated spool valve. The manual override is detent/ non-detent. It is operated manually or by screwdriver.

#### 5/2-way valves



86-MV-5-12-511-xxx 5/2-way, single solenoid, mechanical spring return and air spring return 86-MV-5-12-520-xxx 5/2-way, double solenoid

#### 5/3-way valves



86-MV-5-12-530-xxx 5/3-way, center position closed

86-MV-5-12-533-xxx 5/3-way, center position exhausted

86-MV-5-12-534-xxx 5/3-way, center position pressurized

Please complete: xxx = electrical option

#### **Electrical options**

Nominal voltage	Power consumption	Specifics	Plug connection <sup>*1</sup>	-xxx Manual override on same side of ports 2 and 4
24 V DC	3 W		Form B industrial norm	-M42
220 V AC	3.5 VA		Form B industrial norm	-M57

\*1 Plug socket with integrated LED are part of delivery

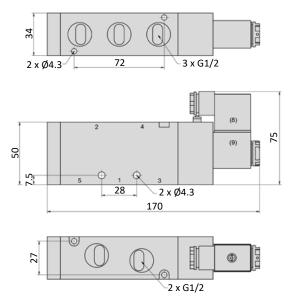
#### **Technical data**

Model-no.:	86-MV-5-12-511	86-MV-5-12-520	86-MV-5-12-530	86-MV-5-12-533	86-MV-5-12-534
Operating pressure (bar)	1.58	1.58	1.58	1.58	1.58
Nominal size (mm)	8	8	6.5	6.5	6.5
Flow rate (NI/min)	2500	2500	1600	1600	1600
Response time (ms) at 6 bar	20	20	20	20	20
Weight (kg)	0.506	0.626	0.714	0.714	0.714

# Series 86-MV-5-12

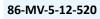
#### Dimensions

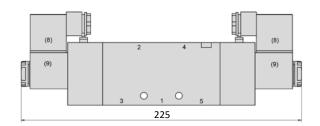




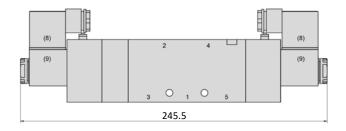
1 = pressure inlet 2,4 = outlets 3,5 = exhausts

Plug socket can be repositioned by 180°. Solenoid coil can be repositioned by 4 x 90°.





#### 86-MV-5-12-53x







### Series 86-PRS

#### **General information**

The 86-PRS manifolds are suitable for the 86-MV-5 valve series. Blind plates 86-PRS-xxx-V are available for blank stations. All mounting screws and o-rings are included.

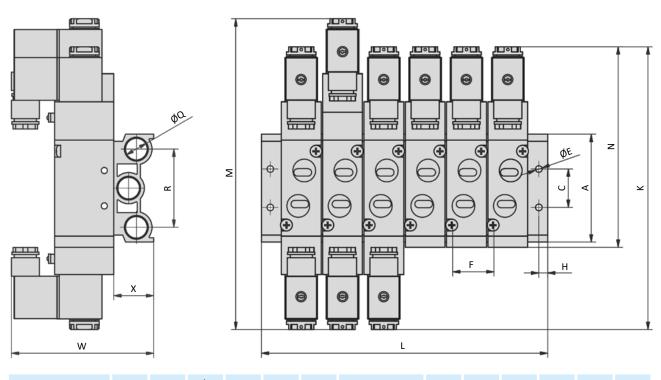




#### Order code

<u>86-PRS-***-**</u>						
Series		◀──┘	└─►	Number o	of stations	
				0220		
Size		◄		Size	Standard	
MVY	for series 86-MVY-18			MVY	04, 06, 08, 10, 12	
100	for series 86-MV-5-18			100	02, 04, 06, 08, 10, 12, 14, 16	
200	for series 86-MV-5-28, 86-MV-5-14			200	02, 04, 05, 06, 08, 10, 12, 14, 16	
300	for series 86-MV-5-24, 86-MV-5-38			300	02, 04, 06	
400	for series 86-MV-5-12			400	02, 04	

#### Dimensions



Model-no.:	А	С	ØЕ	F	н	К	L	М	N	Q	R	W	Х
86-PRS-MVY-xx	60	20	4.2	16	5	119	(xx-1)*16 + 34	132	92	G1/4	41	57	26.5
86-PRS-100-xx	58	20	4.2	19	5	140	(xx-1)*19 + 38	155	98	G1/4	40	77	22
86-PRS-200-xx	59	21	4.3	23	6	170	(xx-1)*23 + 46	189	116	G1/4	43	90	22
86-PRS-300-xx	75	26	4.5	28	6	189	(xx-1)*28 + 54	208	134	G3/8	53	98	27
86-PRS-400-xx	98	32	5.5	35	7	222	(xx-1)*35 + 63	243	168	G1/2	68	112	36
	vv – n	umbor	of station	<b>n</b> c									

xx = number of stations

# **Plug sockets**



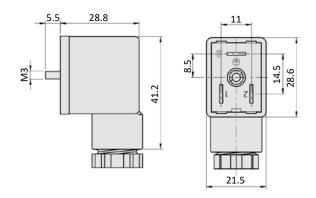
#### Form B industrial norm

Protection IP 65 according to EN 60529 requires a flat gasket   For use with series 86-MV-5-28, 86-MV-5-14, 86-MV-5-24, 86-MV-5-38, 86-MV- 5-12, 86-MV-3, 86-MN-4, 86-MS-3V	Contacts 2 Protection 1	11 mm 2P + E IP 65 according to EN 60529 requires a flat gasket 86-MV-5-28, 86-MV-5-14, 86-MV-5-24, 86-MV-5-38, 86-MV-	antec	
--	----------------------------	---	-------	--

Model-no.:	28-ST-01	86-ST-04-112	28-ST-04-127
Voltage (AC/DC)	0 - 250 V	24 V DC	220 V AC
Status indicator	no	yes	yes
Protective circuit	no	no	no
Connecting cable	without	without	without
Wire cross section	max. 1.5 mm²	max. 1.5 mm²	max. 1.5 mm <sup>2</sup>
Ø Connecting cable	6 - 8 mm	6 - 8 mm	6 - 8 mm

#### Dimensions

#### Form B industrial norm





## **Solenoid coils**

#### Form B industrial norm

Overall width	22 mm
Contact distance	11 mm
Contacts	2P + E
Protection	IP 65 according to EN 60529 with connected plug socket
Duty cycle	100 %
Temperature range*	-20°C+50°C
Voltage tolerance	± 10 %
For use with series	86-MV-5-28, 86-MV-5-14, 86-MV-5-24, 86-MV-5-38, 86-MV- 5-12, 86-MV-3, 86-MN-4

\* The max. applicable operating temperature depends on the temperature specification of the used valve.



Model-no.:	86-SP-011-412	86-SP-011-427
Voltage	24 V DC	220 V AC
Power consumption DC	3 W	-
Power consumption AC	-	3.5 VA