

Series 86-MN-4-18

Technical details

 Connection
 G1/8, flange

 Temperature range
 +5°C ... +50°C

 Medium
 Filtered, oil-free and dried compressed air according to ISO 8573-1:2010, Class 7:2:4, instrument air, free of aggressive additives. Alternatively the pressure dew point must be at least 10°C below lowest occurring ambient temperature.

 Materials
 Body: Al (anodized), plastic, seals: NBR, inner parts: Al, steel

and plastic

Protection IP 65 according to EN 60529

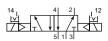


Electrically operated spool valve. The manual override is detent/ non-detent. It is operated manually or by screwdriver.

5/2-way valves



86-MN-4-18-510-xxx 5/2-way, single solenoid, mechanical spring return and air spring return



86-MN-4-18-520-xxx 5/2-way, double solenoid

Please complete: xxx = electrical option

Electrical options

Nominal voltage	Power consumption	Specifics	Plug connection*1	-xxx Manual override on same side of ports 2 and 4
24 V DC	3 W		Form B industrial norm	-M42
220 V AC	3.5 VA		Form B industrial norm	-M57

^{*1} Plug socket with integrated LED are part of delivery

Technical data

Model-no.:	86-MN-4-18-510	86-MN-4-18-520
Operating pressure (bar)	1.58	1.58
Nominal size (mm)	4	4
Flow rate (NI/min)	750	750
Response time (ms) at 6 bar	20	20
Weight (kg)	0.220	0.334

Subject to change 01

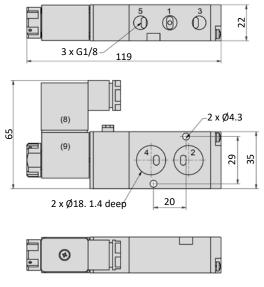
Series 86-MN-4-18

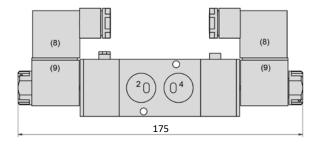


Dimensions

86-MN-4-18-510

86-MN-4-18-520





- 1 = pressure inlet
- 2.4 = outlets
- 3.5 = exhausts

Plug socket can be repositioned by 180°. Solenoid coil can be repositioned by 4 x 90°.



Plug sockets

Form B industrial norm

Overall width 22 mm **Contact distance** 11 mm Contacts 2P + E

Protection IP 65 according to EN 60529 requires a flat gasket

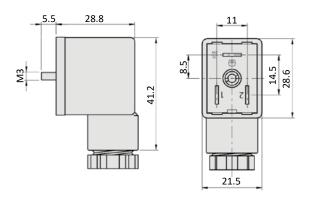
86-MV-5-28, 86-MV-5-14, 86-MV-5-24, 86-MV-5-38, 86-MV-5-12, 86-MV-3, 86-MN-4, 86-MS-3V For use with series



Model-no.:	28-ST-01	86-ST-04-112	28-ST-04-127
Voltage (AC/DC)	0 - 250 V	24 V DC	220 V AC
Status indicator	no	yes	yes
Protective circuit	no	no	no
Connecting cable	without	without	without
Wire cross section	max. 1.5 mm²	max. 1.5 mm²	max. 1.5 mm²
Ø Connecting cable	6 - 8 mm	6 - 8 mm	6 - 8 mm

Dimensions

Form B industrial norm



Solenoid coils



Form B industrial norm

Overall width22 mmContact distance11 mmContacts2P + EProtectionIP 65 according to EN 60529 with connected plug socketDuty cycle100 %Temperature range*-20°C...+50°CVoltage tolerance± 10 %For use with series86-MV-5-28, 86-MV-5-14, 86-MV-5-24, 86-MV-5-38, 86-MV-5-12, 86-MN-4

 $[\]ensuremath{^*}$ The max. applicable operating temperature depends on the temperature specification of the used valve.



